

\$695,842

LAND 484m² | \$412,000 HOUSE 200m² | \$283,842 RENTAL INCOME | \$500-\$550

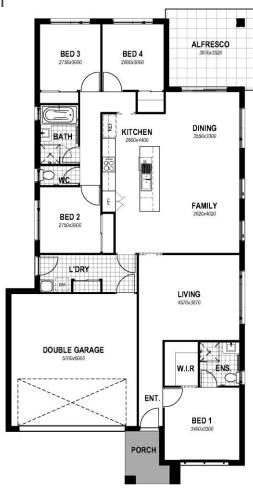
Lot 575 Sava Street, Evergreen Estate, Spring Farm

Located in a pocket of land that reaches towards the Nepean River is where the community of Evergreen is set to grow. With easy access to the M5, M7 and M31 Hume Motorway, Evergreen is well connected to both the South West region and Sydney CBD.

INCLUSIONS

- Turnkey finish & fixed site costs
- Termite protection
- Connection to grey water tank
- Colorbond roof
- 20mm manufactured stone benchtop in kitchen
- Cold water to fridge space
- Stainless steel kitchen appliances
- Reverse cycle/split system airconditioner in living and main bedroom
- 2550mm high ceilings
- Ceiling fans
- Undercover tiled alfresco area
- Fully fenced, turfed & landscaped









G DEVELOPMENTS - NSW

Shop 2, 4 Honeysuckle Drive, Newcastle, NSW 2300 PO Box 2168, Dangar, NSW 2309 (02) 4927 1386 | admin@gdevelopments.com.au www.gdevelopments.com.au

HOUSE SPECIFICATIONS NSW

PRE-CONSTRUCTION

- HIA fixed price contract.
- · Plans Specifications.
- · Engineers soil report & slab design.
- · Council building application fees.

SITE WORKS FOUNDATIONS & CONNECTIONS

- Site scrape and/or balanced cut & fill excavation for up to 1500mm site fall over the building platform.
- Engineer designed concrete slab to suit up to "H2" slab with bulk concrete piering (up to and including a depth of 600mm).
- Termite treatment to slab penetrations and physical perimeter barrier.
- Sewer & storm water connections to existing serviceable connection points for sites up to 600m2 in size with a standard 6 meter set back from front boundary (battle-axe, other odd shaped blocks and blocks where service connection exceeds standard allowances may incur extra service costs).
- Eight (8) meters plan length of electrical mains.
- Water connection from pre-tapped water main up to and including six (6) meter setback to house.
- House constructed for "N2" wind rating conditions (W33).
- · No allowance is made for retaining walls.

ENERGY EFFICIENCY

- Bulk ceiling insulation rating R2.5 to ceiling area.
- Double sided foil wall-wrap to external stud walls.
- Energy efficient aluminium improved windows and sliding door units
- Weather stripping to hinged external doors.
- Continuous flow gas hot water unit (excluding controller and supply of gas bottles).
- 500 KPA water pressure limiting device.
- · LED down-lights.

BRICKS, WINDOWS, ROOFING AND GARAGE

- Colourbond roof.
- Colorbond fascia & gutter from the standard builders' range of colours.
- Select range of clay bricks from the builder's standard range.
- · Natural mortar.
- Powder coated aluminium windows from the standard builders' range of colours, with obscure glass to wet areas.
- Keyed window locks to all opening sashes and sliding doors.

 Auto Sectional garage door to garage from the standard builders' range of colours and two (2) handsets.

KITCHEN INCLUSIONS

- · 20mm manufactured stone benchtop.
- Laminate finish cupboards from the standard builder's range of laminates.
- Door handles from the standard builder's range.
- Laminate finish microwave oven provision to cabinetry.
- 600mm under-bench oven.
- Ceramic 600mm cooktop.
- Freestanding stainless-steel dishwasher.
- Stainless steel 600mm slide-out rangehood.
- 13/4 bowl stainless steel kitchen sink.
- · Chrome sink mixer.
- · Cold water point to fridge space for an ice maker.
- · Bulkhead above kitchen overhead cupboards.

BATHROOM ENSUITE AND TOILETS

- Wall-hung vanities with laminate bench tops from the standard builder's range of laminates.
- · Door handles from the standard builder's range.
- Clear laminated glass shower screens with powder coated aluminium frames from the standard builder's range of colours.
- White acrylic bath.
- 900mm high polished edge mirrors fitted to the same width as the vanity unit.
- Chrome mixer tapware, double towel rails and toilet roll holders.
- · Vitreous China close coupled toilet suites.
- Semi-inset basins (or semi recessed as required).
- Shower on rail to bathroom and ensuite showers.

CERAMIC TILING

- Bathroom & ensuite floors, and:
 - 2000mm high to showers
 - 500mm above bath (nominal)
 - 200mm skirting tile.
- Kitchen tiled splashback:
 - 600mm high off bench.
- Toilet & Laundry floors, and:
 - 400mm splash back over tub
 - 200mm skirting tiles
- No allowance has been made for frieze or decorator tiles.
- No allowance has been made for laying of border tiles, 45-degree patterns or floor feature tile layouts.



HOUSE SPECIFICATIONS NSW

STYLE

We provide stylish, modern and on-trend fittings and fixtures to your property to complete that finishing touch.

DISCLAIMER: the below images are



STAINLESS STEAL KITCHEN SINK



ACRYLIC BATHROOM BASIN & MIXER



RAIL SHOWER MIXER

QUALITY

All products are high quality and sourced from reputable Australian suppliers.



UNDER-BENCH OVEN



WHITE BATH



DOUBLE TOWEL RAIL

FUNCTIONALITY

When designing our properties, we consider functionality and style, choosing products that are sleek, practical and tactile.



CERAMIC COOKTOP



CHROME BATH TAPWARE



VITREOUS CHINA TOILET SUITE



HOUSE SPECIFICATIONS NSW

ELECTRICAL

- · Earth leakage safety switch & circuit breakers.
- Single phase underground power connection from existing supply point.
- Meter box will be installed on the side nearest to the mains connection point.
- One (1) double power point to each room and as per electrical plan.
- One (1) 240-volt downlight point to each room as per electrical plan.
- Two (2) external paraflood light points.
- Two (2) television points complete with 5 lineal meters of cable and no antenna.
- · Smoke detectors hard wired with battery backup.
- Pre-wiring for two (2) Telstra phone points.
- · Exhaust fan to bathroom and ensuite.
- Single GPO to microwave oven provision in kitchen.

STANDARD INTERNAL AND EXTERNAL FEATURES

- · 2550mm ceiling height throughout.
- Round aluminium powder-coated handrail and vertical balustrade to external balcony as selected from builders' standard range where applicable.
- · Paint grade front door with clear glazing.
- Paint grade hinged doors to other external doors if applicable.
- · Paint grade flush panel internal passage doors.
- Magnetic door stops from builders' standard range to passage doors.
- Vinyl sliders from builders' standard range to wardrobe doors.
- Builders range exterior leverset to front door
- · Interior leverset to internal doors.
- 90mm paint grade coved cornice.
- · 41mm paint grade splayed architraves.
- 67mm paint grade splayed skirting.
- Paint:
 - Three (3) coat internal paint system 2 colours allowed i.e. 1colour to wall and 1 colour to timber work.
 - Two (2) coats to ceiling to Paint Manufacturers standard specifications,
 - Two (2) coat external paint system to external trim and doors to paint manufacturers standard specifications.

- · 45 ltr laundry trough and cabinet.
- Two (2) external garden hose taps.
- AAA rated water saving shower heads and tap-ware.
- Internal & external builders house clean and site clean after construction.
- Carpet grade staircase with painted timber balustrade for staircases as selected from builders' standard range.

WARRANITES

- · 6-month maintenance period.
- · Statutory structural guarantee period.

EXCLUSIONS

- Bushfire reports and/or build form upgrades required to meet BAL levels.
- Acoustic reports and/or build form upgrades required to meet acoustic requirements.
- Hydraulic reports and/or site work and build form upgrades required to meet hydraulic requirements.
- · ENM/VNM reports.
- · Additional bulk import and/or export of fill.
- · Removal and/or disposal of old fencing.
- · Removal and/or disposal of retaining walls.
- · Property power poles.
- · Sewer connection points.
- · Water meter connection points.
- Water meters.
- Development Application fees and/or Town Planner costs.
- · Relaxation Application fees.
- Any specialist consultant reports.
- Council Contribution and/or Infrastructure costs.
- · More than one NBN connection per lot.
- · Inter-allotment stormwater drainage systems.
- Build Over/ Near Sewer Infrastructure applications.
- · Arborist reports, when required.
- Landscape architect, when required.
- Demolition, including any associated Development Permits, for existing structures located on the relevant lot.



TURN KEY PACKAGE

PRE CONSTRUCTION

 Provide additional council cross over and building application fees according to local city council.

SITE WORKS

 Provide additional driveway cut and excavation including kerb cut-out and removal when nonmountable kerb exists.

WINDOWS

- · Powder coated aluminium fly screens.
- Powder coated frames to glass sliding doors.
- · Powder coated frames to openable windows.

LANDSCAPING

- Provide up to 70 lineal meters of 1800mm high colorbond fencing.
- Provide (1) Colorbond gate.
- Provide up to 60 m2 of plain concrete driveway, front path and porch.
- Provide up to 300 m2 of A-Grade turf.
- Provide one (1) 15m2 garden bed including clay paver edge, builders' range plants and mulch.

INTERNAL AND EXTERNAL FEATURES

- Provide carpet to all bedrooms and living rooms as selected from the builders' standard range.
- Provide main floor tiles to all other internal areas (excluding garage).
- Provide suitable external grade tile finish to alfresco slab as selected from the builders' standard range.
- Provide a fold down wall mounted clothes line as selected from the builders' standard range.
- Provide a TV antenna and booster (as required) to roof as selected from the builders' standard range.
- Provide a letter box as selected from builders' standard range.
- Provide Vertical blinds to all windows and sliding glass doors (excluding wet areas).
- Provide (1) white fan/light to all bedrooms.
- Provide (1) split system A/C from builders' standard range to living room and (1) master bedroom.
- · Provide internal & external builders house clean.
- Water tank
- Kitchen bulkheads







Address: P.O. BOX 600 PARADISE POINT, 4216 ww.gdevelopments.com.a

ACN: 116332220 ABN: 77116332220 QBSA: 1086689

"Building a Shared Vision"

Client Approval:

Preliminary Site Plan Only: This plan is indicative only and is subject to local council regulations & requirements. G Developments reserves the right to alter the siting if required. This siting based on preliminary disclosure information plan pending on soil test, survey and as-constructed information to finalise locations / earthworks. It is not to be used for construction or any other purpose other then quoting information by G Develop

Chatswood 199 Facade Coastal Garage to Left

Proposed New Dwelling

Site Address: Lot 575 - Sava Street Evergreen Estate Spring Farm NSW 2570 DP: -

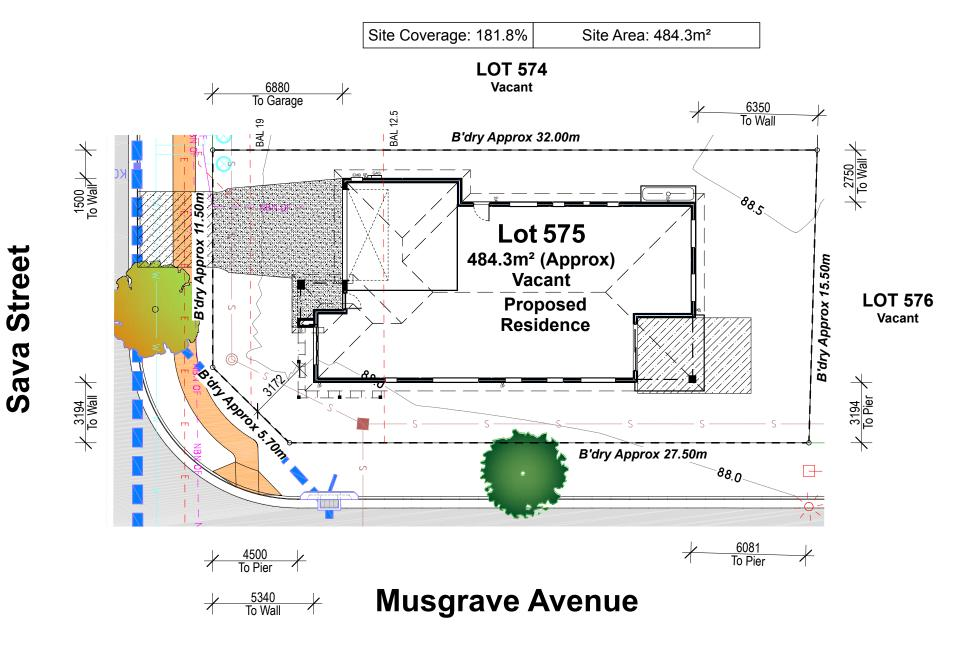
LGA: Camden Council

Siting - 3D Sheet #: Job No:

Aztec Ref: Aztec-Site 0355

Aztec-Site 0355







Address: P.O. BOX 600 PARADISE POINT, 4216 ACN: 116332220 ABN: 77116332220 QBSA: 1086689

"Building a Shared Vision'

Client Approval:

This plan is indicative only and is subject to local council regulations & requirements. G Developments reserves the right to alter the siting if required. This siting based on preliminary disclosure information plan pending on soil test, survey and as-constructed information to finalise locations / earthworks. t is not to be used for construction or any other purpose other then quoting information by G Develo

Chatswood 199 Facade Coastal Garage to Left

Proposed New Dwelling

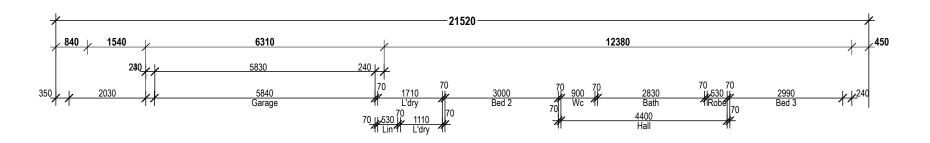
Site Address: Lot 575 - Sava Street Evergreen Estate Spring Farm NSW 2570 DP: -

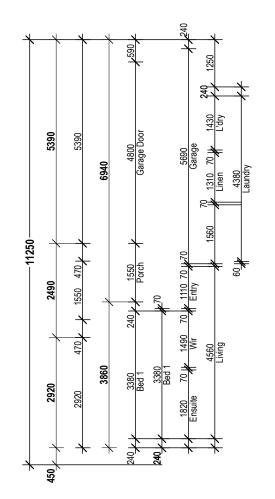
LGA: Camden Council

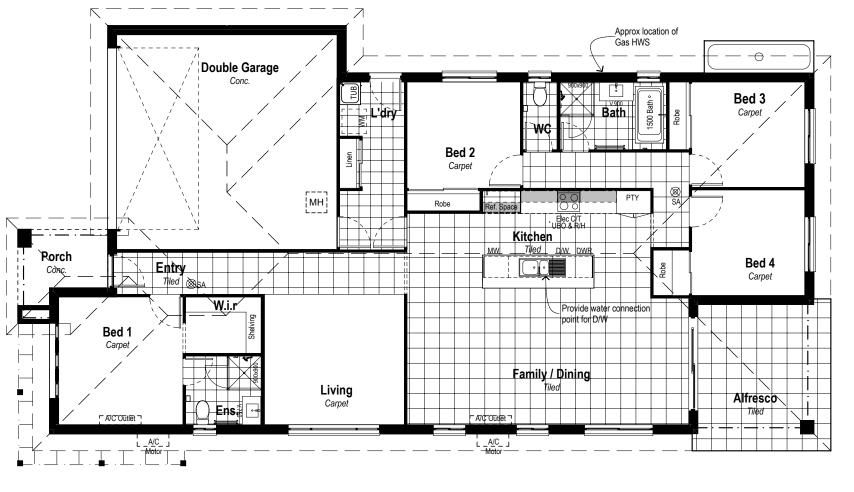
Siting - Site Plan Sheet #: Scale: 1:200 Aztec-Site 0355

Preliminary Site Plan Only:











		280 / /	5840	ملا 70	1710	طا 70	1930	ىل 70		70 يا 950 يا 70		
		11	Garage	41	Study	1	Robe	4	Kitchen	1 Hall 1		
	0000		7610				2000		2000 1 450	950	2000	040 1 1
_	2380						2000		2950 150		2990	240 4
	Porch	11	Entry hallway			71		1	Island bench	4 1 Robe 4 1	Bed 4	11
			70 90									1 1
	240 6	3290	ິນ 2000 ໃນ	3700		70			7460	يا يا 240	2720	350,450
	77	Bed 1	A Ens/Wir/Lin	Living		4			Family / Dining	11	Alfresco	717
	∠ 840 ↓				1716	0					3520	
7	1									1	Alfresco	1
_	/						21520					/
							21020					1

Floor	Areas
Living	145.5
Garage	36.3
Alfresco	13.8
Porch	5.2
	200 g m²

- Etgapetri

Address: P.O. BOX 600
PARADISE POINT, 4216

This design and/or print is the protected by the Commonwe used or reproduced in whole attempt to copy, use or represent in leading proceedings.

ACN: 116332220 ABN: 77116332220 QBSA: 1086689

"Building a Shared Vision"

216 com.au

Com.au

General Notes:

Com.au

General Notes:

Ge

GENERAL NOTES: Drawings are to be read in conjunction with the relevant client-build contract. Contract is to take precedence over drawings including but no imitted to: Imithes, inclusions, upgrades, exclusions, additional costs and work by the owner/builder. Incorrect inclusions or omissions or typographical with Nor can level be used to claim any additional or alternate items or services or a result of such errors. The incorrect or omitted details shall be subject in subsequent correction by the building company and documentation re

elopments P/L and is 1968. It must not be ritten permission. Any whole or in part, will

Preliminary Site Plan Only:

This plan is indicative only and is subject to local council regulations & requirements.

G Developments reserves the right to alter the siting if required.

This siting based on preliminary disclosure information plan pending on soil test, survey and as-constructed information to finalise locations / earthworks.

It is not to be used for construction or any other purpose other then quoting information by G Develop

Chatswood 199

Facade Coastal

Garage to Left

Project:
Proposed New Dwelling

Site Address:
Lot 575
- Sava Street
Evergreen Estate
Spring Farm NSW 2570
DP: -

LGA: Camden Council

Siting - Floor Plan

n By: Projects Plot Date: 28/10/2019

Aztec-Site 0355



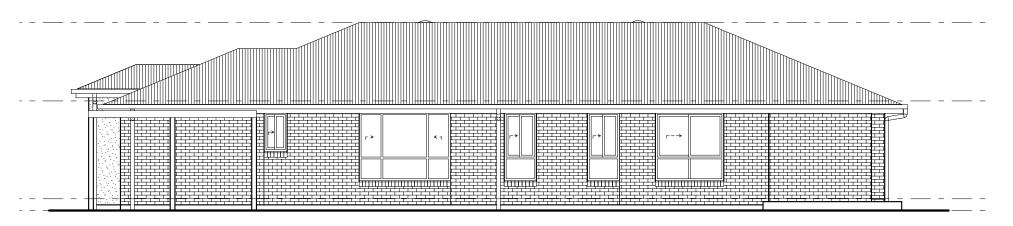


ELEVATION 1

ELEVATION 3



ELEVATION 2



ELEVATION 4



Address: P.O. BOX 600 PARADISE POINT, 4216

ACN: 116332220 ABN: 77116332220 QBSA: 1086689

"Building a Shared Vision"

Client Approval:

Preliminary Site Plan Only: This plan is indicative only and is subject to local council regulations & requirements. G Developments reserves the right to alter the siting if required.

This siting based on preliminary disclosure information plan pending on soil test, survey and as-constructed information to finalise locations / earthworks. It is not to be used for construction or any other purpose other then quoting information by G Develop Chatswood 199 **Facade Coastal** Garage to Left

Proposed New Dwelling

Site Address: Lot 575 - Sava Street

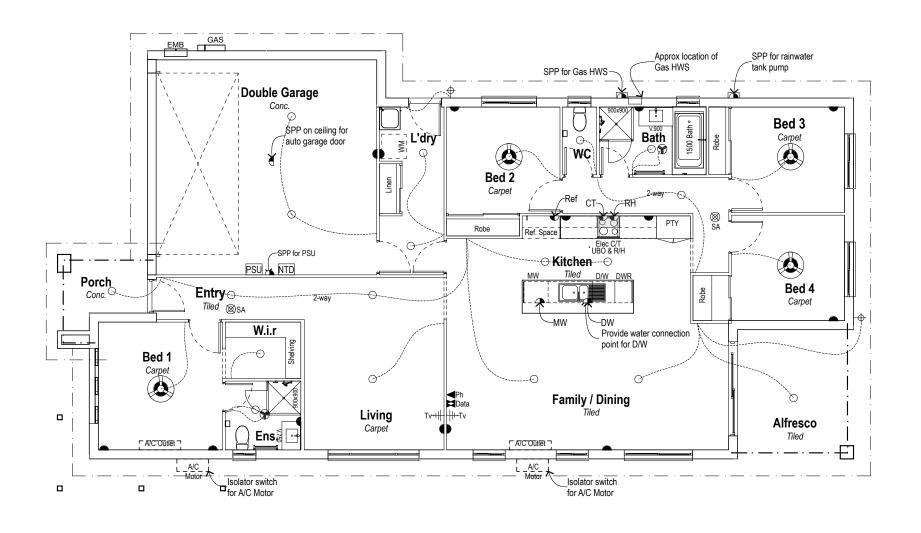
Evergreen Estate Spring Farm NSW 2570 DP: -LGA: Camden Council

Siting - Elevations Drawn By: Aztec Projects

Sheet #: Scale: 1:100 Job No:

Aztec-Site 0355

Electrical Legend				
Туре	Description	Qty		
	Ceiling Fan & Light	4		
•	DPP	14		
Ħ	Data Point	1		
•	Exhaust Fan	2		
0	LED Downlight	18		
>	Ph	1		
_	SPP	7		
	SPP (Weatherproof)	2		
⊗sa	Smoke Alarm	2		
-# -	TV Point	2		
	Wall Light	2		





Address: P.O. BOX 600 PARADISE POINT, 4216 vww.gdevelopments.com.c

ACN: 116332220 ABN: 77116332220 QBSA: 1086689

Client Approval:

This plan is indicative only and is subject to local council regulations & requirements. G Developments reserves the right to alter the siting if required. This siting based on preliminary disclosure information plan pending on soil test, survey and as-constructed information to finalise locations / earthworks. t is not to be used for construction or any other purpose other then quoting information by G Develop

Chatswood 199 Facade Coastal Garage to Left

Proposed New Dwelling

Site Address: Lot 575 - Sava Street Evergreen Estate Spring Farm NSW 2570 DP: -

LGA: Camden Council

Siting - Electrical Drawn By: Aztec Projects Plot Date: 28/10/2019

Sheet #: Scale: 1:100

Aztec-Site 0355

Preliminary Site Plan Only:



575 SCALE: 1:200 @ A4

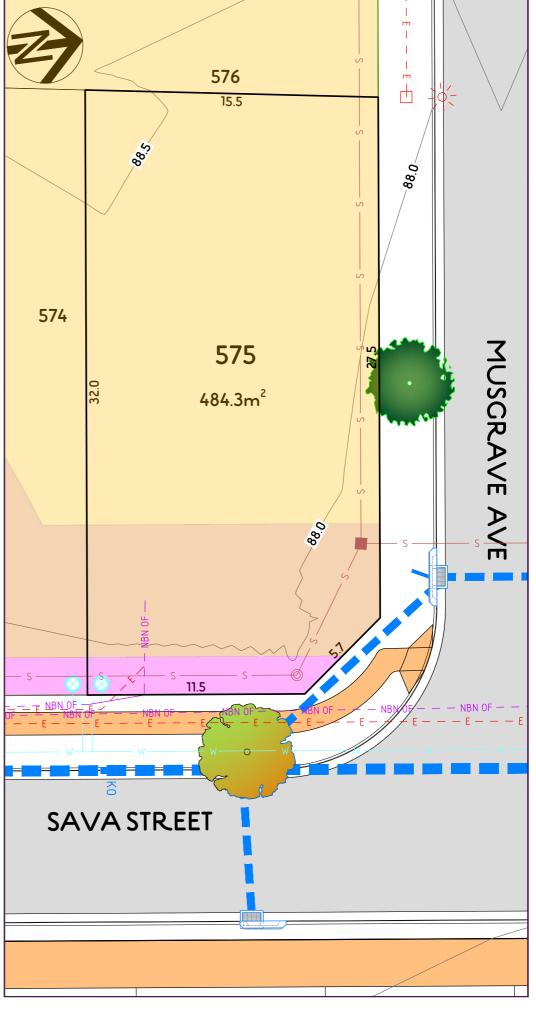




LEGEND

SUBSTATION STREET LIGHT ELECTRICITY PILLAR INTERALLOTMENT DRAINAGE PIT STORMWATER LINTEL WATER STOP VALVE WATER HYDRANT MAINTENANCE SHAFT / TERMINAL ACCESS CHAMBER. NBN OF -NBN COMMS GAS MAIN SEWER MAIN WATER MAIN ELECTRICAL SERVICES STORMWATER MAIN FOOTPATH ASSET PROTECTION ZONE

SEWER MAIN
WATER MAIN
WELECTRICAL SERVICES
STORMWATER MAIN
FOOTPATH
ASSET PROTECTION ZONE
BAL 12.5
BAL 19
BAL 29
BAL 40
Note: ror rurrner information on restriction as to user, positive covenants and easements etc. affecting this lot, interested parties should refer to the Subdivision plan 88B Instrument.



Call 131 878 or visit avjennings.com.au





Rental Appraisal

Appraised on: 24/10/2019

Lot 575 Evergreen Estate, Spring Farm NSW

4 🚍 2 🕁 2 🚍

Rental: \$500-\$550 per week

When assessing the rental amount of an investment property, we take into account factors that assist in leasing the home promptly. This includes comparison of similar properties in the area, current vacancies and enquiry levels. Obtaining a realistic rental amount ensures that the property is let as quickly as possible to maximise the annual rental income.

Our team would be delighted to manage your investment with your individual needs in mind, and are happy to offer a special package for all new clients.

Leanne Brown

Client Relationship Manager
Ray White (IMS) Investment Management Services
Rated No. 1 International Property Management Business
E: leanne.brown@raywhite.com
P: 0431 581 319

Disclaimer: Whilst every care is taken in the preparation of this document from information and sources we believe to be correct, we do not accept any legal responsibility for any error or omission, which may inadvertently occur. This is an opinion only and not to be taken as a swom valuation. Whilst all care has been taken to ensure accuracy in the preparation of the contents of this appraisal/opinion, no warranty can be given and any interested parties must therefore rely on their own independent enquiry as well. It needs to also be reviewed by our office every three month to ascertain and ensure it remains current.

Ray White (IMS) Investment Management Services

Southside & Gold Coast Rentals Ray White (IMS) Loganholme Head Office Western Corridor Rentals Ray White (IMS) Springfield

Ray White (IMS) Investment Management Services - servicing investment clients across Australia for over 18 years in:

QLD: Brisbane, Ipswich, Gold Coast, Toowoomba, Rockhampton, Townsville

NSW: Sydney, Central Coast, Newcastle

VIC: Melbourne, Point Cook, Werribee, Tarneit, Doreen, Cranbourne and surrounds



Level 33, 264 George Street Sydney NSW 2000, Australia PO Box N314 Grosvenor Place NSW 1220

t 02 9241 6477 e <u>info@bmtqs.com.au</u> f 02 9241 6499 w <u>www.bmtqs.com.au</u>

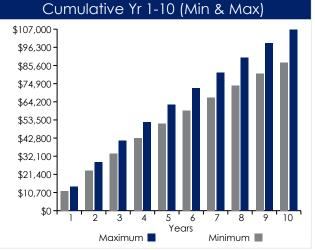
Australia Wide Service ABN 44 115 282 392

Estimate of Depreciation Claimable Typical 4 Bedroom Dwelling Botany 206 - Coastal Facade, TYPICAL NSW SUBURB NSW 2000

Maximum					
Year	Plant & Equipment	Division 43	Total		
1	6,906	7,376	14,282		
2	7,129	7,376	14,505		
3	5,095	7,376	12,471		
4	3,705	7,376	11,081		
5	2,897	7,376	10,273		
6	2,322	7,376	9,698		
7	1,849	7,376	9,225		
8	1,296	7,376	8,672		
9	1,143	7,376	8,519		
10	770	7,376	8,146		
11+	1,880	221,253	223,133		
Total	\$34,992	\$295,013	\$330,005		



Minimum					
Year	Plant & Equipment	Division 43	Total		
1	5,650	6,035	11,685		
2	5,833	6,035	11,868		
3	4,169	6,035	10,204		
4	3,031	6,035	9,066		
5	2,371	6,035	8,406		
6	1,900	6,035	7,935		
7	1,513	6,035	7,548		
8	1,060	6,035	7,095		
9	935	6,035	6,970		
10	630	6,035	6,665		
11 +	1,538	181,025	182,563		
Total	\$28,630	\$241,375	\$270,005		

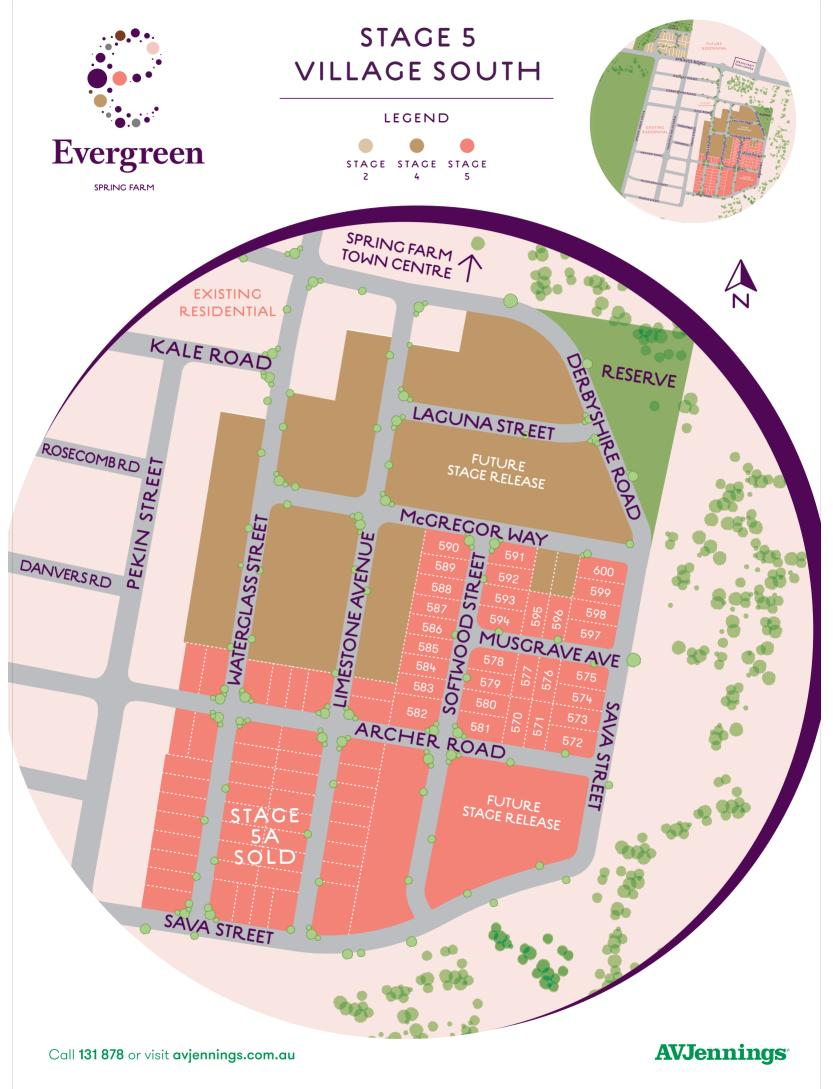


This is an estimate only and should not be applied or acted upon. Depreciation of plant is based on the Diminishing Value method of depreciation applying Low-Value Pooling. The Division 43 Write Off Allowance is calculated using 2.5% depending on the property type and date of construction. This estimate is based upon legislation in force at the date of report production.

This Estimate Cannot Be Used For Taxation Purposes

To discuss the contents of this report please contact Bradley Beer at BMT Tax Depreciation on 02 8265 5500

^{*} assumes settlement on 1 July in any given year.



THE ULTIMATE
HOUSE BUILD APP

KEEP UP TO DATE WITH YOUR BUILD INFORMATION AT THE TOUCH OF A FINGER

The G Developments app allows you to view your build progress, manage your documents and view milestones, 24 hours a day.

G Developments provides you with your login details once your contract is signed enabling you are on board from the very start.



FEATURES

DASHBOARD

The dashboard is the first screen you land on when you login. Swipe away to quickly flick through your progress images.

MESSAGES

Any important documents or conversations relating to your property can be managed on the app. G Developments will send you documents and updates keeping you up to date.

MENU

Easily navigate your way around the app by clicking on the drop down menu located on every screen.

DOCUMENTS

All documents delivered during your build will be saved in the one location making it easy for you to keep track. Print off your document, sign, scan, send and save, so simple!

PHOTO GALLERY

Want to share your build images with friends, family and colleagues, simply select an image and forward on.

MILESTONES

Keep track of your milestones with quick to recognise status tags - 'completed', 'overdue' and 'upcoming tags'.







EOI EXPRESSION OF INTEREST



PROPERTY		
SALE DATE		
AGENT DETAILS		
Selling Agent:		
Address:		
Mobile:	Work Phone:	
Email:	Fax:	
VENDORS DETAILS		
Vendor:		
Address:		
Phone:	Fax:	
Solicitor:	Contact:	
Address:		
Phone:	Fax:	
Email:	Ref:	
PURCHASERS DETAILS		
Purchaser 1:		
Purchaser 2:		
Address:		
Home Phone:	Work Phone:	
Mobile 1:	Mobile 2:	
Solicitor:	Contact:	
Address:		
Phone:		
Email:	Fax:	
Owner Occupier:	Investor:	
HOUSE DETAILS		
House Price:	Site Costs:	
TOTAL BUILD:		
Deposit:		
House Design:	Façade:	
Inclusions:	Internal Scheme:	
	External Scheme:	
LAND DETAILS		
Land Status:	Land Price:	
Deposit:		
TOTAL PACKAGE:		
LENDERS DETAILS		
Institution:	Branch:	
Contact:	Mobile:	
Phone:	Fax:	
Address:		
Email:		
SPECIAL CONDITIONS		
1.		
2.		